PHONE 504.394.1300 ONLINE

WWW.GOLFSTONEBRIDGE.COM
LOCATION

1500 Stonebridge Drive Gretna, LA 70056 STONEBRIDGE GOLF CLUB OF NEW ORLEANS

This yardage book has been designed and produced by ©2019 Bench Craft Company

800.824.8311 • www.BenchCraftCompany.com P.O. Box 6343, Portland, OR 97228 Printed in the USA. All Rights Reserved.







OFFICIAL COURSE GUIDE

WELCOME TO

STONEBRIDGE

Uniquely New Orleans, Minutes from Downtown 27 Holes of Championship Golf

Located minutes from downtown New Orleans, Stonebridge Golf Club offers a spectacular 27 hole layout featuring pristine fairways, large undulating greens and over 100 bunkers. the links style golf course is a unique New Orleans experience that is characterized by canals, bayous, reptiles and waterfowl. Six sets of tees make Stonebridge Golf Club a great experience for players of all skill levels.



CADDY CARD

Will help you identify the areas of your game that need improvement!

Pencil in the location results of every shot on the graphics provided for each hole.

- Make notes on each club used in the "notes section".
- · Record all putts.
- Take the card home, analyze your game hole by hole, shot by shot.
- Use the summary page at the back to calculate fairways hit, etc.
- Use all information gathered to plan your next round.
- See your local golf professional for assistance.



READING

THE MAPS



• 435 • 463 • 509 • 542 • 590

USING THIS

YARDAGE BOOK

Before you start your next round of golf take a moment to look through this yardage book. Pay attention to the hazards, playing tips, and basic yardage information to help yourself get a feel for the course. When you go to play each hole review the playing tip for helpful hints. Look for landmarks like trees, bunkers, or curves in the fairway to align your shots with and reference the yardage measurements as a tool to help you decide which clubs will be best to use. As you play the hole, you can make notes on the pages of this book for yourself. Next time you come to play our course, you will have a personalized guide to playing your best!



READING

THE GREENS

Putting is the downfall of many otherwise great golfers. One thing that commonly trips people up is the grain of the green. The grain refers to the direction that the grass is growing, generally towards the setting sun.

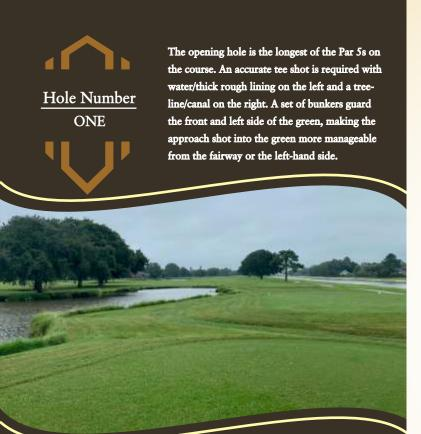
Once you are on the green take a look at your ball and the surrounding grass. Move in a circle around your ball until you notice the grass looks shinier or lighter behind your ball; this indicates you are looking in the direction of the grain. When putting against the grain your ball will move an average of 25-50% slower; with the grain, that much faster; and across the grain (neither with or against but rather at an angle) your ball is likely to veer to the side regardless of the slope of the green.

Although it may take some practice, learning the grain of a green before you putt is sure to take a stroke or two off your final score.

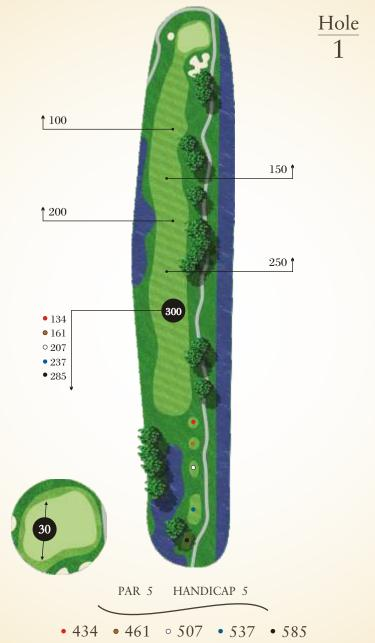
PIN PLACEMENTS














A positional Par 4 with water left and fairway bunkers to the right. Hitting the fairway rewards players with a relatively stress-free approach into the green.









A strategic Par 4 where finding the fairway is paramount. Fairway bunkers line both sides of this hole with the canal far-right and O.B. farleft. A pond is present just past the fairway bunker to the left, grabbing balls hit too far down the left-hand side as the fairway funnels downhill towards it. Sacrifice distance for accuracy or risk trouble on both sides.



We help active adults limited by joint pain get back to exercising, feeling fit, and participating in all the activities they love without medications, injections or surgery. Inquire about our Free Tips Book "Injury Prevention for Golfers". BLUE WAVE WWW.BLUEWAVEPT.COM physical therapy & wellness center

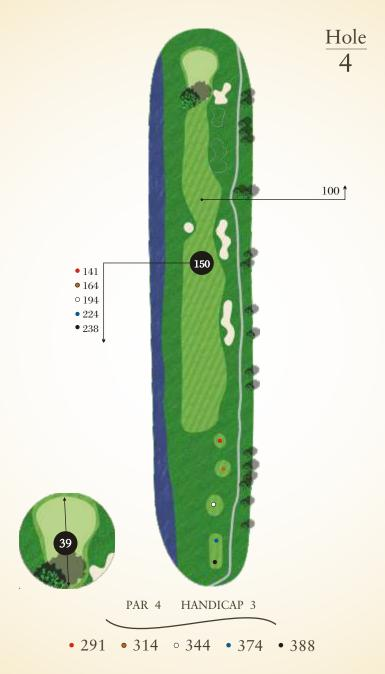




Every tee shot at Stonebridge presents a new challenge and the most difficult might be here. Course management is needed for any potential shot on this hole. From the strategically placed fairway bunkers, the O.B. right and the canal left, just finding dry land is acceptable. The raised greens are tricky to navigate with sloping contours in every direction. Avoid the canal to your left and the deep bunkers to the right on your approach to survive the tough 4th.







Hole Number **FIVE**

The shortest Par 3 on our Championship 18 is no walk in the park. The pond will catch any balls hit short and the little room over the green will yield a difficult and fast downhill chip.

DIRECTOR







• 86 • 97 · 113 • 127 • 140



A narrow, dog-leg left Par 4 with a treacherous visual from the tee box. There is little margin for error with houses and O.B. markers stretching on both sides of the hole from tee box to green. Fairway bunkers further complicate your club choice. The green and greenside waiting for you has a lot of undulation which makes for hard-to-read chips and putts. Play the 6th with caution.





STAR LIGHT CONTRACTORS, INC. CONCRETE CONTRACTOR

SIDEWALKS • PARKING LOTS • DRIVEWAYS CONCRETE REMOVAL • PATIOS • WATER DRAINS

Phone (504)341-9000 • Fax (504)348-3843 Email: ullo7258@cox.net

RICK ULLO Cell (504)615-0373

Licensed & Insured 1401 Avenue E, Marrero, LA 70072



Hole Number
SEVEN

A fairly standard mid-length Par 3 with a bunker behind the green and a thick grass mound awaiting shots to the right. O.B. markers are in play on both sides.



1 S & S Machine and Marine Fabricators LLC

commercial & industrial 504-912-7272

2149 St. Joesph Lane • Harvey, LA

Silas Guillory • sandsmachine@gmail.com



• 75 • 107 • 146 • 171 • 191



A modest length Par 4 that requires either a conservative or aggressive tee shot. A conservative shot short of the trouble means a longer and more daunting approach, while an aggressive shot must navigate water right and fairway bunkers left. An aggressive shot is rewarded with a much shorter approach and better angle into the green.



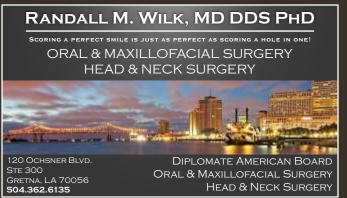






A generous fairway gives bigger hitters the option to swing hard and potentially find the green with two shots on this slight dog-leg left Par 5. The further right, the better the angle into this green. Hole 9 is closely guarded by a large front bunker and water to the right which swings to the back side of the green as well. Layups are best negotiated to the right side of the fairway to avoid the left tree line.





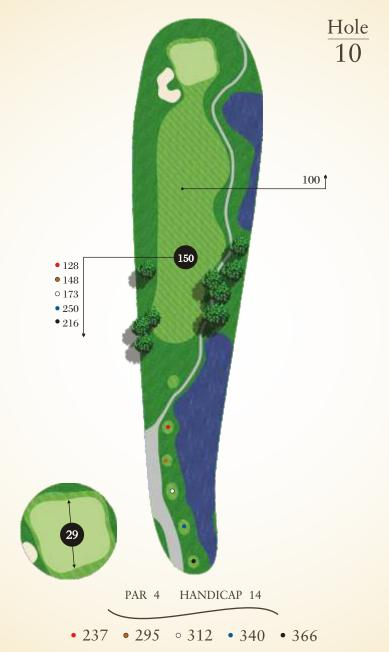




The back 9 of our Championship 18 starts with a short, yet challenging Par 4. Avoid the ever present O.B. left and water right to best attack the green which slopes severely from back to front.









A straight away Par 4 with O.B. protecting the left side of the hole. For the best angle on your approach, play to the right side of the fairway to avoid the fairway bunkers. Beware of the water catching balls hit too far right.



1st Class Auto Sales LLC

5702 Westbank Expressway Marrero, LA 70072



"Isn't It Time You Drove 1st Class"

Fax: (504) 900-1571

Phone: (504) 900-1500 Email:1stclassautosales/lc@gmail.com





A long Par 5 with hazards left, right and center. Due to its length, this is a lay-up hole for most players with water that stretches all along the left side of the fairway up to the front of the green. Avoid the O.B. left and right, as well as the hard to see fairway bunkers on your 2nd shot.



Clayton Construction Service, LLC

www.claytonconstructionservice.com

We are a New Orleans based general contractor serving all of southest Louisiana.

CALL NOW: 504-641-6111

- ✓ Commercial Roofing
- ✓ Residential Roofing
- ✓ Gutters & Trim

We proudly specialize in:

- ✓ Windows & Siding
- Patio Covers
- Framing & Construction





A slight dog-leg right Par 4 with a more challenging tee shot than what may initially appear. Aside from the fairway bunkers and O.B. on both sides, a tee shot too far left may bring the large trees into play which could obscure your 2nd shot. Heavy rough awaits inaccurate approaches and tee shots.





CALL US TODAY!

504-391-1065

YOUR COMPLETE SOURCE FOR PUSHBOAT STEERING AND HYDRAULIC NEEDS

WWW.HYDRAFORCELLC.COM

1910 Engineers Rd. • Belle Chasse, LA 70037





A short Par 3 that is fairly straight forward. Just avoid the bunker short right and this hole might yield the course's easiest birdie opportunity.







PAR 3 HANDICAP 18

• 104 • 116 • 143 • 161 • 167

COURSE OVERVIEW





The last Par 5 on our Championship 18 is a slight dog-leg left. Get as much yardage out of your drive to find the green in two. Avoid the O.B. stakes on the entire right side of the hole and steer clear of the water near the left side of the green which could come into play from long ranged shots.



"AROUND THE BACK BARBER SHACK" MASON & BINDER BARBERSHOP

504.265.8693 • masonandbinder.com

7818 Maple Street, New Orleans, LA 70118





The longest of the Par 3s on our course. A greenside bunker hugs the curving green on the front-right portion. A pond sits behind the green catching any shots hit long, making a bail-out left or short the only affordable miss.



Maclean's

AIR CONDITIONING & HEATING LLC



SALES AND SERVICE 504-362-9799 640 Maple Avenue • Harvey, LA 70058



• 123 • 140 • 161 • 185 • 214



A tough Par 4 with large bunker complexes on both sides of the fairway. The further right a tee shot the better the angle into the green, but the longer the approach will be. A long and skinny green makes approaches from all angles difficult.



BROWN EAGLE

3 PL & 4 PL SOLUTIONS

- PACKAGING
- LOGISTICS
- WAREHOUSING
- LABOR
- MATERIAL HANDLING



225-769-1111

browneagle.com





A difficult finishing hole with water that is in play to the right and wraps around the green. The long fairway bunker to the left grabs tee shots that are played too conservatively and the greenside bunker protects the short-left portion of this green. There is no O.B. left, but be aware of potential golfers on the range.





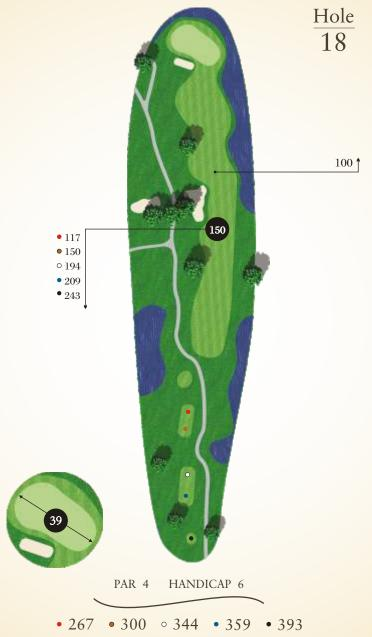
STAR LIGHT CONTRACTORS, INC. CONCRETE CONTRACTOR

SIDEWALKS • PARKING LOTS • DRIVEWAYS CONCRETE REMOVAL • PATIOS • WATER DRAINS

Phone (504)341-9000 • Fax (504)348-3843 Email: ullo7258@cox.net

RICK ULLO Cell (504)615-0373

Licensed & Insured 1401 Avenue E, Marrero, LA 70072





Our Executive 9 begins with a classic 'heroic' design on this Par 4. The layout focuses around the big pond where the fairway opens up further right, but narrows the closer you get to the green.





The Adams Family Welcomes You!

504.392.0541





A skinny, but long green requires an accurate tee ball. A good shot rewards the player with a probable proposition for birdie.



Clayton Construction Service, LLC

www.claytonconstructionservice.com

We are a New Orleans based general contractor serving all of southest Louisiana.

CALL NOW: 504-641-6111

✓ Commercial Roofing

✓ Residential Roofing

✓ Gutters & Trim

We proudly specialize in:

✓ Windows & Siding

✔ Patio Covers



PAR 3 HANDICAP 9

• 70 · 109 • 145



A 'Player's Choice' Par 4, where any club from a mid-iron to a driver can be played off the tee if it's accurate. O.B. stakes are present left and right, as well as a hefty number of greenside bunkers.





LOCATIONS IN BELLE CHASSE, GULPORT, HARVEY, HOUMA, LA PLACE, SIDELL & VENICE

WWW.GASANDSUPPLY.COM • 866.913.4GAS

- INDUSTRIAL & SPECIALITY GASES WELDING TOOLS
- SAFETY SUPPLIES PAPER & JANITORIAL PRODUCTS
- FIRE EXTINGUISHER & EQUIPMENT SALES & SERVICE



• 230 · 271 • 295



This 'cul-de-sac' Par 3 is short, but dangerous. With hazards of all kinds in every direction, finding the green is a must.





CHERYL ANDERSON, LA 5018
CERTIFIED MEDICAL MASSAGE PRACTITIONER
985-981-5662



PAR 3 HANDICAP 8

• 66 · 96 • 121



A scenic Par 3 with respectable distance. The noticeable tree will grab hooked shots and drop balls into the pond. Find the big green on your tee shot and 2-putt to avoid a potential disaster at the 23rd.





R. Walker Jones, MD Dermatology

504-347-2141

1111 Medical Center Blvd Ste N-401, Marrero, LA



PAR 3 HANDICAP 5

• 108 · 124 • 150



The longest Par 4 on our Executive 9. Water right and left makes hitting this fairway a necessity since most players will need a mid to long iron to reach the green.



WESTBANK LAWNMOWER, LLC STIHL Outdoor Power Tools

Chainsaws • Trimmers • Mowers
Protective Gear & More

wblawnmowers.net

Authorized Servicing STIHL Dealer







A narrow, but drivable Par 4. Houses and O.B. are in play on both sides and a pond is present to the right. Choose your club carefully and responsibly to avoid any mishaps.









A long and narrow Par 5 that requires a precise tee shot with O.B. to the left and water to the right. The vast complex of sand and grass bunkers near the green make the approach shot even more pivotal.









Stonebridge's 27 th and final hole is a long Par 3 that plays back over the canal towards the clubhouse. The green is wide, but short in length, making distance control the primary objective to finish your round.

Thank you for choosing Stonebridge Golf Club of New Orleans! Please come back and see us again!







• 98 · 140 • 197

OUTINGS &

TOURNAMENTS

With 27 scenic holes just minutes from downtown New Orleans, a full service bar and a processional staff, Stonebridge Golf Club is the perfect place to host your next golf tournament or outing. Stonebridge is perfect for charity events, corporate outings and leagues. (9,18 and even 27 hole events!)

At Stonebridge, we have established great relationships with the top vendors in the golf industry, so we are confident that we can offer you a wide variety of tournament and outing packages that are customized to your needs.

YOUR TOURNAMENT PACKAGE CAN INCLUDE:

- Professional Scoring
- On-Course Contest Setup
- Customized Cart Signs
- Food & Beverage and Merchandise Options
- Hole Contest Options
- Practice Balls (prior to your round)
- And More

Call today to inquire about hosting your next golf event at Stonebridge!



BANQUETS &

SPECIAL EVENTS

Stonebridge Golf Club of New Orleans is a great place to host your special event! The goal of our professional and friendly staff at Stonebridge is to make your event a success. We strive to go above and beyond to make sure your special occasion is a memorable experience for you and your guests.

Events and banquets can be booked now. Our Clubhouse has undergone extensive renovation and we look forward to hosting your event. Contact our Events Director at events@stonebridgegolfclubofno.com or call 504.394.1300.

OUR SERVICES INCLUDE:

- Professional and friendly uniform staff
- Function Hostess Services
- Centerpieces
- Linen and table skirting available



MAINTAINING THE COURSE

REPAIRING BALL MARKS

Correctly repairing ball marks not only restores a smooth surface and helps keep grass healthy — it is part of our obligation to the game and to help take care of the courses we play. Immediately and correctly repairing ball marks helps grass on the greens recover much faster, but failing to do so leaves an unfixable blemish that will take weeks to heal. These simple steps take just seconds and help keep our course well maintained and in top shape.

STEP ONE Discard turf that is not attached. Insert tool forks on high side of ball mark and pull sod slightly down and toward the center of the ball mark.

STEP TWO Bring edges of mark together by gently twisting sod toward the middle of mark. Do not lift the center of the ball mark. Lifting center results in dead spots on the green that take weeks to heal.

STEP THREE After the turf has been re-established with grass on top of the mark, smooth the surface by gently tapping down with putter head or foot.

MAINTAINING THE COURSE

RAKING SAND TRAPS

Finding yourself in a bunker is enough of a challenge without the added difficulties of a bad lie in an old footstep. Follow these easy steps for quick bunker-grooming and your fellow golfer will thank you!

STEP ONE Enter the bunker from the point that's closest to your ball, but most level to the adjacent playing surface. Exit the bunker along the same path as you entered to reduce the amount of raking.

STEP TWO Avoid climbing on steep bunker faces (you can damage the lip of the bunker and displace too much sand).

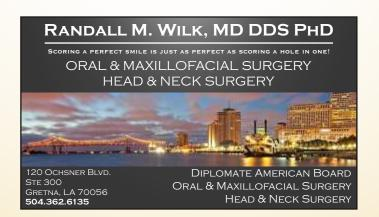
STEP THREE Be careful not to pull excess sand to the lip of the bunker. Alternate between pulling sand toward you and pushing it back. This will create a relatively even surface without displacing too much sand.

STEP FOUR After raking, place bunker rake inside the bunker, parallel to the line of play.



SCORECARD

HOLE 1 2 3 4 5 6 7 8 9 OUT 10 11 12 13 14 15 16 17 18 IN TOTAL BLACK 585 340 374 388 140 457 191 388 525 3388 BLUE 537 304 344 374 127 414 171 351 500 3122 340 366 539 413 161 482 185 393 359 3238 6360 WHITE 507 272 331 344 113 394 146 337 476 2920 312 323 495 383 143 448 161 352 344 2961 5881 GOLD 461 238 262 314 97 363 107 310 438 2590 PAR 5 15 9 3 17 1 11 7 13 11 7 13 14 10 8 2 18 16 12 4 6 RED 434 216 242 291 86 330 75 251 380 2305 RED 434 216 242 291 86 330 75 251 380 2305 BLUE 585 348 366 400 567 463 167 521 214 457 393 3548 6936 366 400 567 463 167 521 214 457 393 3548 6936 368 400 567 463 167 521 214 457 393 3548 6936 370 463 167 521 214 457 393 3548 6936 380 400 567 463 167 521 214 457 393 359 3238 6360 380 400 567 463 167 521 214 457 393 3548 6936 380 400 567 463 167 521 214 457 393 359 3238 6360 380 400 567 463 167 521 214 457 393 359 3238 6360 380 400 567 463 167 521 214 457 393 359 3238 6360 380 400 567 463 167 521 214 457 393 359 3238 6360 380 400 567 463 167 521 214 457 18 10 10 10 10 10 10 10 10 10 10 10 10 10																								
BLUE 537 304 344 374 127 414 171 351 500 3122 WHITE 507 272 331 344 113 394 146 337 476 2920 GOLD 461 238 262 314 97 363 107 310 438 2590 PAR 5 4 4 4 3 4 3 4 3 4 5 36 HCP 5 15 9 3 17 1 11 7 13 1 11 7 13 1 11 7 13 1 11 7 13 1 11 7 13 1 14 10 8 2 18 16 12 4 6 HCP 5 15 9 3 17 1 11 7 13 1 11 7 13 1 14 10 8 2 18 16 12 4 6	HO	OLE	1	2	3	4	5	6	7	8	9	OUT	10	11	12	13	14	15	16	17	18	In	TOTAL	
WHITE 507 272 331 344 113 394 146 337 476 2920 312 323 495 383 143 448 161 352 344 2961 5881 GOLD 461 238 262 314 97 363 107 310 438 2590 295 298 462 345 116 409 140 317 300 2682 5272 HCP 5 15 9 3 17 1 11 7 13 11 10 8 2 18 16 12 4 6 HCP 5 15 9 3 17 1 11 7 13 11 10 8 2 18 16 12 4 6	BL	ACK	585	340	374	388	140	457	191	388	525	3388	366	400	567	463	167	521	214	457	393	3548	6936	
GOLD 461 238 262 314 97 363 107 310 438 2590 PAR 5 4 4 4 3 4 3 4 5 36 HCP 5 15 9 3 17 1 11 7 13 HCP 5 15 9 3 17 1 11 7 13 HCP 5 15 9 3 17 1 11 7 13 HCP 5 15 9 3 17 1 11 7 13 HCP 5 15 9 3 17 1 11 7 13 HCP 5 15 9 3 17 1 11 7 13 HCP 5 15 9 3 17 1 11 7 13 HCP 5 15 9 3 17 1 11 7 13	BI	LUE	537	304	344	374	127	414	171	351	500	3122	340	366	539	413	161	482	185	393	359	3238	6360	
HCP 5 15 9 3 17 1 11 7 13 14 10 8 2 18 16 12 4 6 PAR 5 4 4 4 3 4 3 4 5 36 4 4 5 4 3 5 3 4 3 6 72 HCP 5 15 9 3 17 1 11 7 13 14 10 8 2 18 16 12 4 6	WH	НТЕ	507	272	331	344	113	394	146	337	476	2920	312	323	495	383	143	448	161	352	344	2961	5881	
PAR 5 4 4 4 3 4 3 4 5 36 4 5 5 3 4 4 3 5 3 4 3 6 72 HCP 5 15 9 3 17 1 11 7 13 14 10 8 2 18 16 12 4 6	GC	OLD	461	238	262	314	97	363	107	310	438	2590	295	298	462	345	116	409	140	317	300	2682	5272	
HCP 5 15 9 3 17 1 11 7 13 14 10 8 2 18 16 12 4 6	Н	ICP	5	15	9	3	17	1	11	7	13		14	10	8	2	18	16	12	4	6			
HCP 5 15 9 3 17 1 11 7 13 14 10 8 2 18 16 12 4 6																								
HCP 5 15 9 3 17 1 11 7 13 14 10 8 2 18 16 12 4 6																								
	P	AR	5	4	4	4	3	4	3	4	5	36	4	4	5	4	3	5	3	4	4	36	72	
RED 434 216 242 291 86 330 75 251 380 2305 237 278 436 317 104 379 123 269 267 2410 4715	Н	ICP	5	15	9	3	17	1	11	7	13		14	10	8	2	18	16	12	4	6			
	R	ED	434	216	242	291	86	330	75	251	380	2305	237	278	436	317	104	379	123	269	267	2410	4715	



Pat Robert Insurance

P. O. Box 1219 Gretna, LA 70054

Medicare Advantage & Supplement Plans
*Life *Annuities *Final Expense

*Home *Auto *RV's *Motorcycles *Boats

Don't delay – Call Pat Today
504-292-4523
riginc14@gmail.com



Pat Robert

Date:		
Scorer:	Attest:	



19	20	21	22	23	24	25	26	27	IN	TOTAL	
356	145	295	121	150	383	275	520	197	2442	9378	
266	109	271	96	124	357	252	489	140	2104	7985	
220	70	230	66	108	335	234	435	98	1796	7068	
4	9	7	8	5	3	6	2	1			
4	3	4	3	3	4	4	5	3	33	105	
4	9	7	8	5	3	6	2	1			

USGA Rules Prevail with the Following Local Rules And Regulations

- Please stay off home owners' property.
- Golfers are responsible for any damages to golf carts or course.
- Golfers are responsible for errant shots and any damages to home owners' property.
- All water hazards are considered lateral hazards.
- Out-of-Bounds is defined by white stakes, fences or roadways.
- Please keep carts on paths near tees, greens and on all Par 3's.
- Please repair all ball marks and fill divots with sand mix.
- Please rake all bunkers and leave rakes in bunkers.
- Proper golf attire is required (no t-shirts, denim, cut-offs).
- Groups must consolidate into a maximum of 2 carts per foursome.
- Outside food and beverage, including personal coolers, are not allowed on the property.
- Play without delay. Our acceptable pace is 4 hours and 10 minutes for 18 holes.



